







AGRICULTURAL SURVEY - MARCH 1, 2023

OMB No.0535-0213 Approval Expires: 4/30/2024 Project Code: 122 Survey ID: 1980 Version 5



United States Department of Agriculture



NATIONAL AGRICULTURAL STATISTICS SERVICE

USDA/NASS - Arkansas

Delta Region 10800 Financial Centre Parkway, #110

Little Rock, AR 72211 Phone: 1-800-327-2970 Fax: 1-855-270-2705 E-mail: NASSRFODLR@usda.gov



March APS Survey Overview Project Code 122



- "Prospective Plantings" report
 - Survey asks what <u>is</u> and what <u>will be</u> planted as of March 1, 2023
 - Grain storage capacity and stocks on farm as of March 1,
 2023

- For 2023, Cash Rents will also be asked





March APS Survey Overview

- Producers use information for critical decision making on their operation to finalize cropping and marketing plans.
- Commodity markets rely on the Prospective Plantings report for early information on the year's growing season and to establish futures and commodity prices worldwide.
- Data is used by the private industry to identify and analyze emerging issues and trends.



Section 1 - Acres Operated



- Acres Owned + Acres Rented From Others Acres Rented To Others = Total Acres
- Please do not forget to fill out Q3, Cropland Acres
 - If they have nothing on their property but idle cropland, they could still be a farm per NASS
 - 1 acre of cropland = 50 points so just 20 acres of idle cropland keeps them in business (1,000 points or equivalent of \$1,000)

1.		ease verify name and mailing address of this operation. ake corrections (INCLUDE the correct operation name) on the label and continue.	
2.	PΙε	ease answer the following question(s) for the total acres you (name on label) operate.	
	a.	Will you grow any crops or cut hay in 2022?	☐ No - Continue
	b.	Is any of the land in this operation cropland?	☐ No - Continue
	C.	On March 1, did you have any whole grains, oilseeds, or hay stored on this operation?	☐ No - Continue
	d.	Do you have facilities for storing whole grains or oilseeds?	☐ No - Continue
	e.	Do you own or raise any livestock, poultry, or bees? Yes - Go to Item 3	☐ No - Continue
	f.	On March 1, did this operation have more than 99 acres of Section 2. Yes - Go to Item 3.	☐ No - Go to Section



Section 2 - Crops



Small Grains

- Winter Wheat, Oats (AR only)



 Winter Wheat: Planted in Fall of 2022 and will be harvested in Summer of 2023 so planted & harvested asked

Row Crops & Sweet Potatoes





- Corn, cotton, peanuts (AR & MS only), rice, soybeans, sorghum, sweet potatoes
 - Planted in the Spring of 2023 and will be harvested Fall of 2023

Hay



Only count acres once, despite the number of cuttings





Storage Capacity

- Only count storage capacity on the farm
- Exclude off-farm storage (e.g., a grain elevator)

Stocks on Hand

- Quantity of whole grains stored in bins (or bags on ground)
 - If in bags on the ground, please make a good note so that we know why there are stocks on hand but no capacity









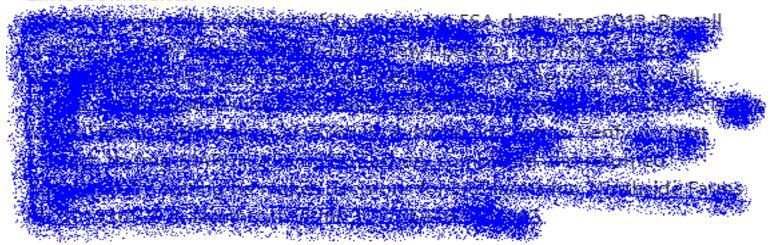
Comments

Close

Enumerator Notes:

Dec21 APS: Capacity - 80000 bu. Stocks - Corn, 20000 bu. LG Rice, 55000 bu.

Elmo Comments:



Close





6					
Section 3 - Storage Capacity and Crops Stored On This C	Operat	ion		5	
On March 1, what was the Storage Capacity of all structure to store Whole Grains or Oilseeds on the total acres oper				Capacity 8	
Please account for whole grains and oilseeds stored March 1 on the total acres operated, whether for feed, seed or sale. They may have belonged to you or someone else (sold or unsold), or been stored under a government program (loan, farmer owned reserve, or CCC).					
On March 1, were any of the following crops on hand or stored on this operation from 2021 and earlier crop years:	No	Yes		Amount on Hand March 1	
a. Whole Grain Corn?			How many bushels?	121	
b. Soybeans?			How many bushels?	125	
c. Wheat? (INCLUDE all types: winter, durum, and spring.)			How many bushels?	126	
d. Oats?			How many bushels?	. 123	
3. Was any rice on hand or stored (sold or unsold) on the total acres operated on March 1?					
1 Yes - Continue 3 No - Go to Section 4					
Please report rice on hand by length of grain on a dryweight basis.	No	Yes		Amount on Hand March 1	
a. Long Grain?			How many bushels?	113	
b. Medium Grain?			How many bushels?	. 114	
c. Short Grain? (Please list variety:)			How many bushels?	115	





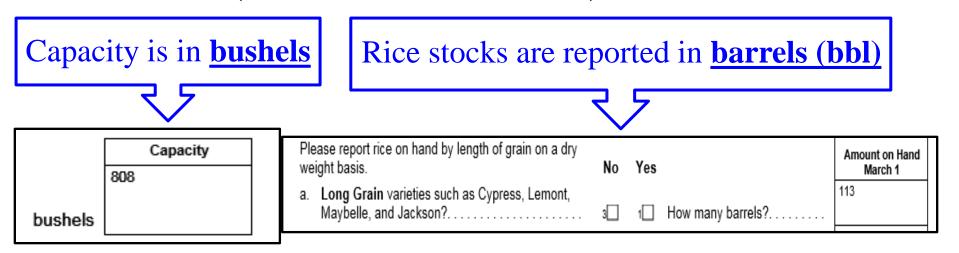
		6				
Section	on 3 - Storage Capacity and Crops Stored On This O	perati	on		28	
				None	Capacity	
	March 1, what was the Storage Capacity of all structur store Whole Grains or Oilseeds on the total acres opera				8	
feed,	Please account for whole grains and oilseeds stored March 1 on the total acres operated, whether for feed, seed or sale. They may have belonged to you or someone else (sold or unsold), or been stored under a government program (loan, farmer owned reserve, or CCC).					
	n March 1, were any of the following crops on hand or ored on this operation from 2021 and earlier crop years:	No	Yes		Amount on Hand March 1	
a.	Whole Grain Corn?			How many bushels?	121	
b.	Soybeans?			How many bushels?	125	
C.	Wheat? (INCLUDE all types: winter, durum, and spring.)			How many bushels?	126	
3. W	as any rice on hand or stored (sold or unsold) on the tot	al acre	s ope	rated on March 1?		
1 🗆	Yes - Continue 3 No - Go to Sect	ion 4				
Pleas basis.	e report rice on hand by length of grain on a dryweight	No	Yes		Amount on Hand March 1	
a.	Long Grain?			How many bushels?	113	
b.	Medium Grain?			How many bushels?	114	
C.	Short Grain? (Please list variety:)			How many bushels?	115	





LA only

- *Please watch out for barrels versus bushels on storage capacity and rice*
 - Put note in comments whether it is barrels versus bushels (1 barrel = 3.6 bushels)

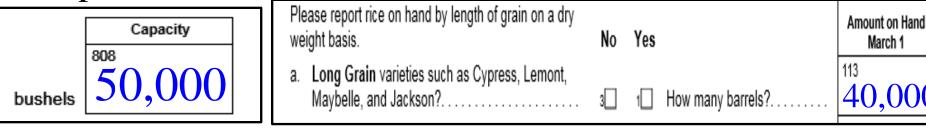






LA only

Example of a Problem with Rice



Everything looks normal....40,000 is less than 50,000 right?

Problem: 40,000 barrels of rice stocks = 40,000*3.6 or 144,000 bushels of rice stored and capacity is only 50,000 bushels. So the operator is storing more than he/she have capacity for on farm



Section 4 - Cash Rents



Cash Rents

• Irrigated, Non-Irrigated (including hay), and Permanent Pasture rented for <u>cash only</u>

Common Delta Exclusions

- Share-rented land
- Acres used rent free
- Flex/Hybrid/Conditional Leases
 - Set amount initially but more paid at the end of season, conditional on yield/price
- Acreage rented with buildings and barns
- Aquaculture only operations please do not put as rented irrigated cropland







Section 4 - Cash Rents



Cash Rents

- Irrigated, Non-Irrigated (including hay), and Permanent Pasture rented for <u>cash only</u>
 - Dollars per Acre or Total Dollars Paid

2022 Cash Rent Values (per acre)

Land Type	AR	LA	MS
Irrigated	\$145	\$116	\$159
Non-Irrigated	\$46	\$76	\$92
Perm Pasture	\$21	\$21	\$22

Acres Rented for Cash from Relatives



Section 4 - Cash Rents



Examples

Description of Rental Agreement	Correct Way to Report
Op pays \$100 an acre up front and will pay an additional amount based upon the yield.	Exclude
Op pays \$10,000 per year for 200 acre of non-irrigated wheat ground.	Include
Op rents irrigated cropland and pastureland for \$40,000 per year. It is not broken out by land type in the rental agreement.	Exclude
Op rents his parents place including the house, barn and grain bin for \$8,000 per year.	Exclude
Op pays \$80 per acre for 300 acres of irrigated cropland, \$50 per acre for 100 acres of non-irrigated cropland, and \$15 per acre for 20 acres of pastureland.	Include
Op pays \$20 per acre for irrigated cropland leased from his father.	Include (add a note)
Op pays \$2.50 per head on private land in the summer.	Exclude
Op has a 60/40 crop share agreement with the landlord. He pays a guaranteed \$25 per acre plus 40% of the crop to the landlord.	Exclude
Op pays a flat \$5,000 for the use of 1,200 acres for summer pasture.	Include



Things to Remember



- Check all comments and flags on CAPI before calling/visiting the operator
- Make as many comments as needed!

Questions?